





### PASSIONATE ABOUT PERFECTIONISM.

#### **SOBHA Realty**

A beacon of excellence.

A hallmark of world-class quality.

A blueprint for exceptional construction.

TRAILBLAZING TRANSFORMATIONS. LIKE NO OTHER.

#### **SOBHA Realty**

redefines the concept of urban luxury living with a repertoire of real estate projects across Dubai. With razor-sharp focus on quality and innovation, it has created a plethora of iconic spaces such as extravagant palaces, ornate mosques, cutting edge campuses and ultra-luxurious communities with grand villas and apartments.

Every detail in SOBHA ushers in limitless possibilities of fine living.



### SPEARHEADING THE SOBHA WAY.

SOBHA Realty is a pioneer in introducing the 'Backward Integration' model in the real estate industry, where the best of every discipline work together, from precision engineering to innovative architectural designs and from superior concrete products, glazing and metal works to top-notch interiors. The ultimate outcome is a unique offering of unmatched quality that goes above and beyond the customer's expectation.



# IN-HOUSE MASTERY

#### DESIGN

Architecture, interior design, and landscaping are cornerstones of every project. A talented team of professionals at SOBHA Realty conceptualizes meticulously planned residential developments.

#### ENGINEERING AND CONTRACTING

Innovative concepts materialize when coupled with robust engineering and contracting. Each aspect of the project from structure to mechanical, electrical to plumbing details are minutely scrutinized to precision.

#### MATERIAL SOURCING

SOBHA Realty procures world-class technology to integrate building materials, furniture and other home accessories. Every product offers a hallmark of quality for its users.

#### CRAFTSMANSHIP

A committed team of craftsmen ensures that every inch of a home looks aesthetically pleasing for years to come. From waterproofing the bathrooms to finishing of the tiles, the impeccable attention to detail lends a fine quality to our projects.

#### QUALITY CONTROL

The quality control at SOBHA Realty works with an astute eye to ensure the remotest of defects are weeded out before completion. The process has secured a place in the Harvard Business School case studies and has invariably set a new benchmark globally.



### MESSAGE FROM THE CHAIRMAN

Sobha Realty is committed to providing the finest standards of luxury residences and leave a lasting impression in the minds of our esteemed clientele, with our immaculate craftsmanship and meticulous finishing. Our painstaking efforts to deliver premium residential spaces is in congruence with our mission to raise the benchmark of the real estate segment in the Emirate. With Dubai's real estate market on an upward trajectory, we remain steadfast in our resolve to capitalize on the opportunities that lie ahead, and we anticipate further growth in the coming years. We are confident that our latest offering – Verde by Sobha at JLT will go above and beyond your expectations and we look forward to welcoming you to a new superior living in Dubai.

-Mr. PNC Menon



A NEW ACUMEN.

#### Jumeirah Lake Towers.

A new destination for the citizens of the world to flourish. A unique neighbourhood that offers something for everyone, from thriving business parks to community living, scintillating restaurant pop-ups to five-star hotels, high street to haute couture brands, and pristine parks to professional pitches, all within a short distance. Come and discover a new kind of living in an eclectic universe-called JLT.






# A NEW KIND OF LIVING






### HARMONIOUS ABODE. A NEW HUE.

Enjoying the radiant views of nature from the cosy corners of your home is ordinary only at SOBHA Verde. The panorama of the green meadows, the sight of the manicured golf course, and the pristine views of the skyline are all you need to devour the less ordinary side of life.



### HOME. A NEW PERSONA.

A tower that resonates your aura. A space that celebrates your arrival. An address that marks your presence. A befitting home for your legacy.



Embrace a new kind of living in one of Dubai's most coveted districts-JLT, surrounded by tranquil lakes, thriving residential complexes, buzzing high streets and more. With 66 stories, SOBHA Verde is one of the tallest residential towers offering picturesque views of the lush green meadows and emerald golf course. The uber-luxury homes are designed to suit the discerning tastes of the globe trotters with world-class amenities.

1-3.5 BEDROOM APARTMENTS FROM 771.12 SQFT TO 1921.14 SQFT




LOCATION DISTANCE. A NEW INSIGHT.




### PANORAMIC



### A NEW VIEW.



A spectacular visual treat awaits you! The golden shades of the boundless sky unveils a marvellous canvas for the uncovered eyes. The breath-taking views of the vast meadows and jade green golf course leave a lingering feeling of serenity throughout the day.




### ZENITH A NEW HEIGHT.

Enchant your senses while living in a striking façade of geometry. The city below looks so far away, like another world. The structure is a private cocoon of your happiness; its magnificent windows will let you discern what your heart desires.



### INDULGENCE. A NEW CORNERSTONE.

The lounge is place of lavish leisure with soft cushions and cool breeze. After a long working day, immerse yourself in the rooftop delights to renew your emotional fortitude.




### OPULENCE. A NEW PERCEPTION.

Revel in the sumptuous luxury of your elegant living room as you observe the brilliance of natural light orchestrating a new harmony through the glazed windows.



### GRANDNESS. A NEW DESIGN.

Let the jubilation of life echo in your sanctuary. The thoughtfully designed abode is spacious enough to accommodate all those created memories with your loved ones.



### PRIVACY. A NEW COMFORT.

Discover endless possibilities of exuberance in the cosy sphere of your chamber. The stunning views of the starry sky turn the bespoke room into a realm of your dreams.




## MINDFULNESS. A NEW SENSATION.

Spend hours in silence in the quietest quarter of your abode as you listen to your inner voice. Let it be your chosen place to complete pivotal pieces of work.



# FIRST IMPRESSIONS THAT LAST FOREVER

### AMENITIES



DIVING. A NEW DEPTH.

Escape the mundane and plunge into the aqua blue. The crystal clear water echoes the sky and offers a warm hug to soothe your senses.





## FITNESS. A NEW REGIME

Take a leap and mark out a beat with a plethora of fitness workout equipment to help you reach your best form in no time.



### PLAYGROUND. A NEW ARENA.

Put a pause on your game console and play the real game with your friends. Enjoy a game or a burst of heart-out laughter with your besties on your home turf; live these moments forever.



### LOUNGE. A NEW LUXURY.

Cherish the whiff of freshness while you unwind under a starlit sky. A thoughtfully designed lounge sets the mood for barbeque parties with your loved ones.

#### **GROUND FLOOR**

• Retail

#### LEVEL 08

- Outdoor Kids Play Area
- BBQ Area & Lounge
- Outdoor Gymnasium / Yoga
- Swimming Pool
- Kids pool
- Jacuzzi
- Indoor Kids Play Area
- Indoor Gymnasium
- Steam & Sauna
- Changing rooms

#### LEVEL 65

- Lounge
- Meeting room + Pantry
- Changing rooms
- Infinity Edge Pool
- Jacuzzi
- Outdoor Lounge



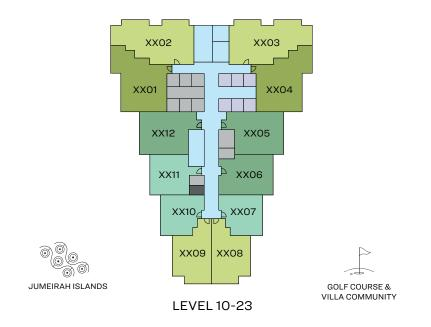
Infinity Edge Pool

#### FLOOR AND UNIT PLANS

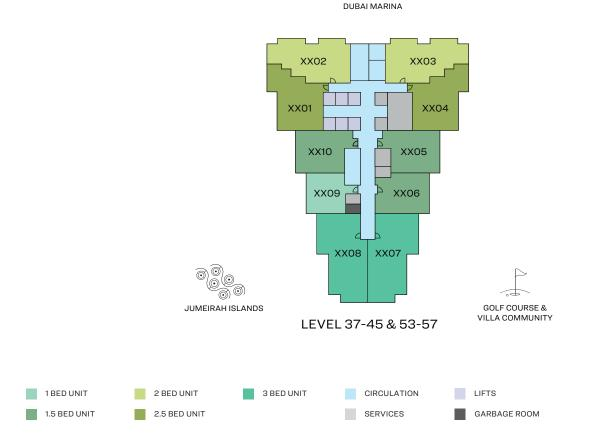
#### FLOOR PLAN LAYOUT







Intra Marina



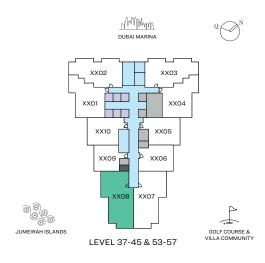
Disclaimer: 1. All dimensions are in metric, measured to wall finishes. 2. All materials, dimensions & drawings are approximate. 3. Information is subject to change without notice, at developer's absolute discretion. 4. Actual area may vary from the stated area. 5. Drawing are not to scale. 6. All images used are for illustrative purpose only and do not represent the actual size, features, specifications, fittings and furnishings. 7. The developer reserves the right to make revisions/ alterations, at its absolute discretion, without any liability whatsoever.

#### **3 BEDROOM APARTMENT**

#### TYPE A (with study/store room, maid room and powder room + balcony)

**TOTAL SALEABLE AREA** SUITE = 1,646.77 SQ.FT. BALCONY = 139.82 SQ.FT. TOTAL = 1,786.59 SQ.FT.

UNIT





List of unit numbers with this unit plan:

#### VIEWS

Q

Golf Course, Low Rise Villa Community, Jumeirah Islands 3708, 3808, 3908, 4008, 4108, 4208, 4308, 4408, 4508, 5308, 5408, 5508, 5608, 5708

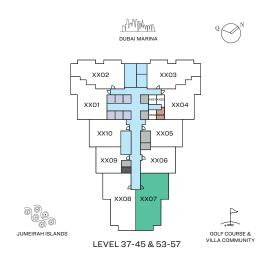
Disclaimer: 1. All dimensions are in metric, measured to wall finishes. 2. All materials, dimensions & drawings are approximate. 3. Information is subject to change without notice, at developer's absolute discretion. 4. Actual area may vary from the stated area. 5. Drawing are not to scale. 6. All images used are for illustrative purpose only and do not represent the actual size, features, specifications, fittings and furnishings. 7. The developer reserves the right to make revisions/ alterations, at its absolute discretion, without any liability whatsoever.

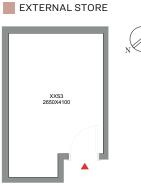
## 3 BEDROOM APARTMENT + EXTERNAL STORE

TYPE A (with study/store room, maid room and powder room + balcony) VARIANT 1

TOTAL SALEABLE AREA SUITE = 1,646.77 SQ.FT. BALCONY = 139.82 SQ.FT. TOTAL UNIT AREA= 1,786.59 SQ.FT. EXTERNAL STORE = 134.55 SQ.FT. TOTAL = 1,921.14 SQ.FT.

UNIT





LEVEL 37-45 & 53-57



List of unit numbers with this unit plan:

#### VIEWS

Park, Golf Course, Low Rise Villa Community, Jumeirah Islands 3707, 3807, 3907, 4007, 4107, 4207, 4307, 4407, 4507, 5307, 5407, 5507, 5607, 5707



### 2.5 BEDROOM APARTMENT TYPE A (with study and powder room + balcony)

#### TOTAL SALEABLE AREA

SUITE = 1,234.19 SQ.FT. BALCONY = 131.75 SQ.FT. TOTAL = 1,365.94 SQ.FT.



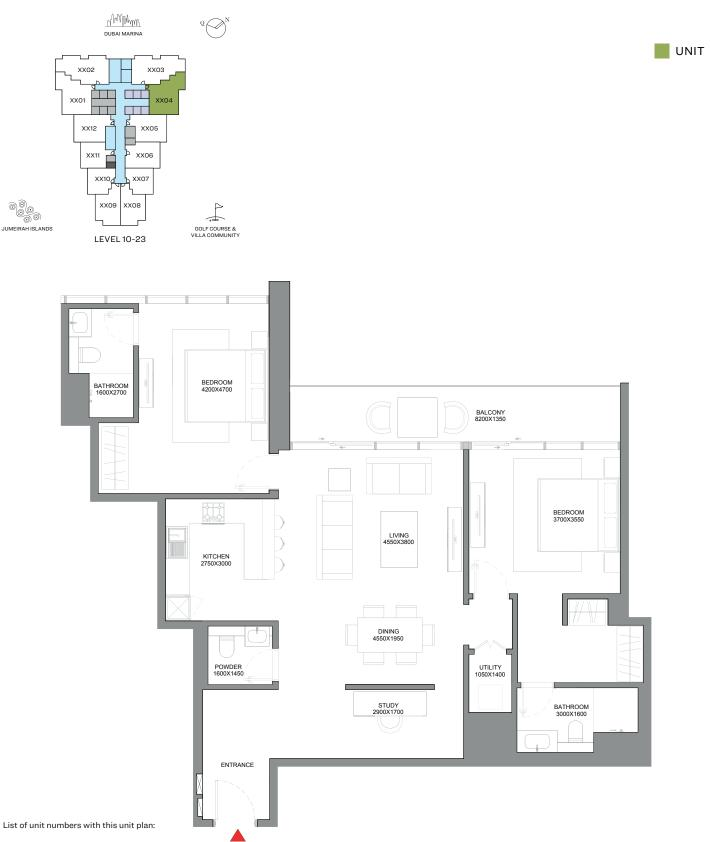
JLT Skyline

2101, 2201, 2301, 3701, 3801, 3901, 4001, 4101, 4201, 4301, 4401, 4501, 5301, 5401, 5501, 5601, 5701

## 2.5 BEDROOM APARTMENT TYPE A (with study and powder room + balcony) VARIANT 1

#### TOTAL SALEABLE AREA

SUITE = 1,234.84 SQ.FT. BALCONY = 131.10 SQ.FT. TOTAL = 1,365.94 SQ.FT.



VIEWS

JLT Skyline, Park, Golf Course, Low Rise Villa Community, Amenities 1004, 1104, 1204, 1304, 1404, 1504, 1604, 1704, 1804, 1904, 2004

JLT Skyline, Park, Golf Course, Low Rise Villa Community 2104, 2204, 2304

# 2.5 BEDROOM APARTMENT + EXTERNAL STORE

### TYPE A (with study and powder room + balcony) VARIANT 1

TOTAL SALEABLE AREA SUITE = 1,234.84 SQ.FT. BALCONY = 131.10 SQ.FT. TOTAL UNIT AREA = 1,365.94 SQ.FT. EXTERNAL STORE = 134.55 SQ.FT. TOTAL = 1500.49 SQ.FT.



List of unit numbers with this unit plan:

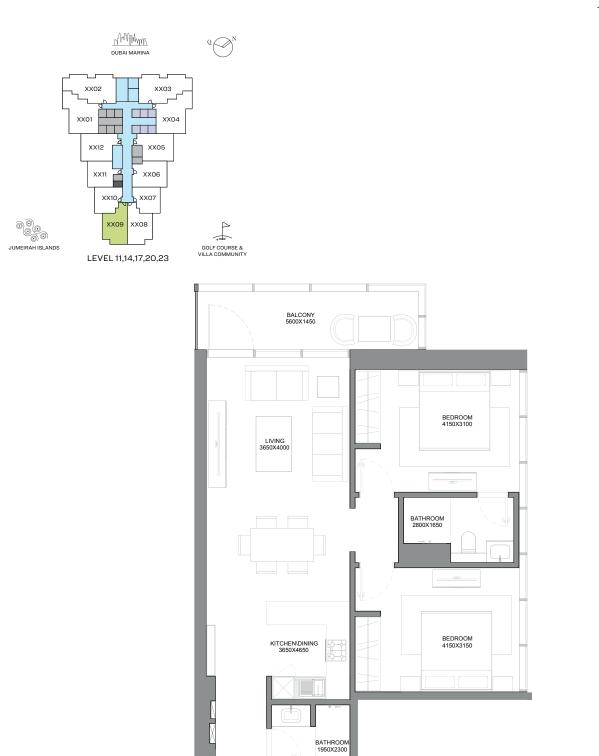
### VIEWS

JLT Skyline, Park, Golf Course, Low Rise Villa Community 3704, 3804, 3904, 4004, 4104, 4204, 4304, 4404, 4504, 5304, 5404, 5504, 5604, 5704  $\sum_{i=1}^{n}$ 

### 2 BEDROOM APARTMENT TYPE B (with powder room + balcony)

TOTAL SALEABLE AREA

SUITE = 909.44 SQ.FT. BALCONY = 108.18 SQ.FT. TOTAL = 1,017.62 SQ.FT.



UNIT

List of unit numbers with this unit plan:

VIEWS

Golf Course, Low Rise Villa Community, Jumeirah Islands, Amenities 1109, 1409, 1709, 2009

ENTRANCE

UTILITY 900X1000

Golf Course, Low Rise Villa Community, Jumeirah Islands 2309



### 2 BEDROOM APARTMENT + EXTERNAL STORE

### TYPE B (with powder room + balcony)

TOTAL SALEABLE AREA SUITE = 909.44 SQ.FT. BALCONY = 108.18 SQ.FT. TOTAL UNIT AREA= 1,017.62 SQ.FT. EXTERNAL STORE = 49.73 SQ.FT. TOTAL = 1,067.35 SQ.FT.



List of unit numbers with this unit plan:

### VIEWS

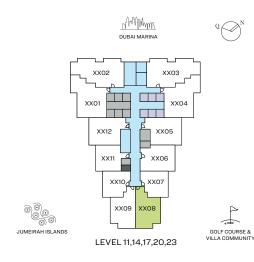
Golf Course, Low Rise Villa Community, Jumeirah Islands, Amenities 1009, 1209, 1309, 1509, 1609, 1809, 1909


Golf Course, Low rise villa Community, Jumeirah Islands 2109, 2209



## 2 BEDROOM APARTMENT TYPE B (with powder room + balcony) VARIANT 1

TOTAL SALEABLE AREA SUITE = 909.44 SQ.FT. BALCONY = 108.18 SQ.FT. TOTAL = 1,017.62 SQ.FT.





UNIT



1108, 1408, 1708, 2008 Golf Course, Low Rise Villa Community, Jumeirah Islands 2308

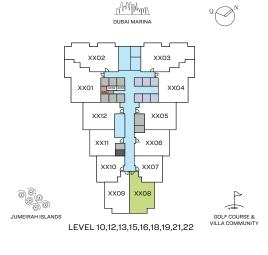
VIEWS

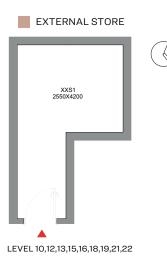
### 2 BEDROOM APARTMENT + EXTERNAL STORE TYPE B (with powder room + balcony) VARIANT1


### TOTAL SALEABLE AREA SUITE = 909.44 SQ.FT.

BALCONY = 108.18 SQ.FT. TOTAL UNIT AREA= 1,017.62 SQ.FT. EXTERNAL STORE = 103.33 SQ.FT. TOTAL = 1,120.95 SQ.FT.

### UNIT









Golf Course, Low Rise Villa Community, Jumeirah Islands 2108, 2208

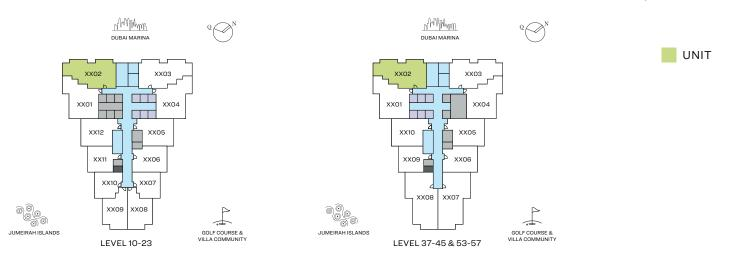
VIEWS

### 2 BEDROOM APARTMENT

TYPE C (with maid room and powder room + balcony)

#### TOTAL SALEABLE AREA

SUITE = 1,267.34 SQ.FT. BALCONY = 152.20 SQ.FT. TOTAL = 1,419.54 SQ.FT.





List of unit numbers with this unit plan:

#### VIEWS

#### JLT Skyline, Marina Skyline, Park

1002, 1102, 1202, 1302, 1402, 1502, 1602, 1702, 1802, 1902, 2002, 2102, 2202, 2302, 3702, 3802, 3902, 4002, 4102, 4202, 4302, 4402, 4502, 5302, 5402, 5502, 5602, 5702

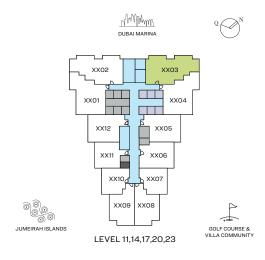


### 2 BEDROOM APARTMENT

#### TYPE C (with maid room and powder room + balcony) VARIANT 1

**TOTAL SALEABLE AREA** SUITE = 1,267.34 SQ.FT. BALCONY = 152.20 SQ.FT. TOTAL = 1,419.54 SQ.FT.

UNIT





List of unit numbers with this unit plan:

#### VIEWS

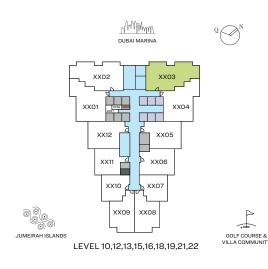
# JLT Skyline, Marina Skyline, Park, Golf Course, Low Rise Villa Community 1103, 1403, 1703, 2003, 2303

## 2 BEDROOM APARTMENT + EXTERNAL STORE (TYPE A)

TYPE C (with maid room and powder room + balcony) VARIANT 1

TOTAL SALEABLE AREA SUITE = 1,267.34 SQ.FT. BALCONY = 152.20 SQ.FT. TOTAL UNIT AREA= 1,419.54 SQ.FT. EXTERNAL STORE = 50.48 SQ.FT. TOTAL = 1,470.02 SQ.FT.

UNIT







List of unit numbers with this unit plan:

#### VIEWS

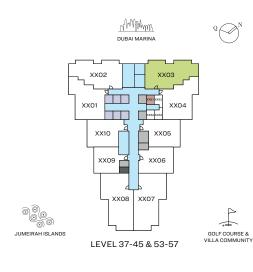
JLT Skyline, Marina Skyline, Park, Golf Course, Low Rise Villa Community 1003, 1203, 1303, 1503, 1603, 1803, 1903, 2103, 2203

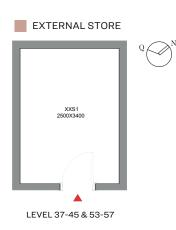
## 2 BEDROOM APARTMENT + EXTERNAL STORE (TYPE B)

TYPE C (with maid room and powder room + balcony) VARIANT 1

TOTAL SALEABLE AREA SUITE = 1,267.34 SQ.FT. BALCONY = 152.20 SQ.FT. TOTAL UNIT AREA= 1,419.54 SQ.FT. EXTERNAL STORE = 108.07 SQ.FT. TOTAL = 1,527.61 SQ.FT.

UNIT







List of unit numbers with this unit plan:

#### VIEWS

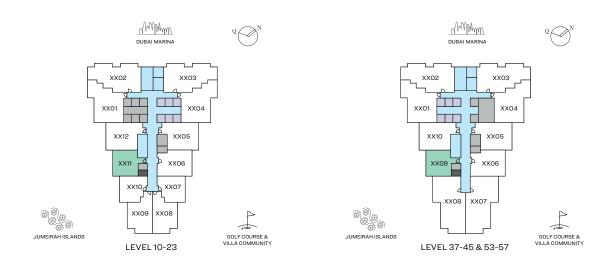
JLT Skyline, Marina Skyline, Park, Golf Course, Low Rise Villa Community 3703, 3803, 3903, 4003, 4103, 4203, 4303, 4403, 4503, 5303, 5403, 5503, 5603, 5703



## 1 BEDROOM APARTMENT TYPE A (with powder room + balcony)

#### TOTAL SALEABLE AREA

SUITE = 734.42 SQ.FT. BALCONY = 141.65 SQ.FT. TOTAL = 876.07 SQ.FT.







List of unit numbers with this unit plan:

### VIEWS

### JLT Skyline, Jumeirah Islands, Amenities

1011, 1111, 1211, 1311, 1411, 1511, 1611, 1711, 1811, 1911, 2011

#### JLT Skyline, Jumeirah Islands 2111, 2211, 2311, 3709, 3809, 3909, 4009, 4109, 4209, 4309, 4409, 4509, 5309, 5409, 5509, 5609, 5709

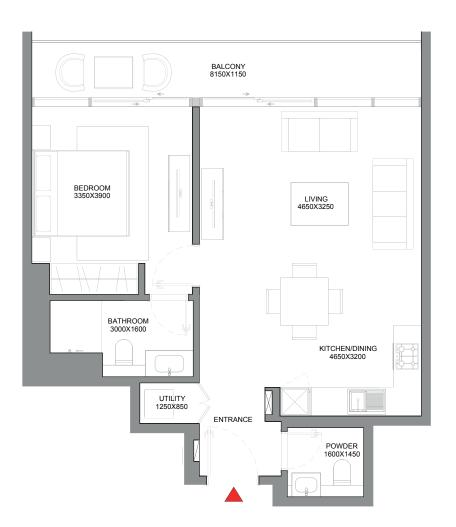
## 1 BEDROOM APARTMENT TYPE B (with powder room + balcony)

TOTAL SALEABLE AREA SUITE = 658.64 SQ.FT. BALCONY = 112.48 SQ.FT.

TOTAL = 771.12 SQ.FT.

UNIT

UNAMPAND. DUBAI MARINA xxoz ххоз XX01 XX04 2 XX12 XX05 XX11 XX06 XX10 XX07 000 XX09 XX08 P JUMEIRAH ISLANDS GOLF COURSE & VILLA COMMUNITY LEVEL 10-23



List of unit numbers with this unit plan:

#### VIEWS

### Jumeirah Islands, Amenities

1010, 1110, 1210, 1310, 1410, 1510, 1610, 1710, 1810, 1910, 2010

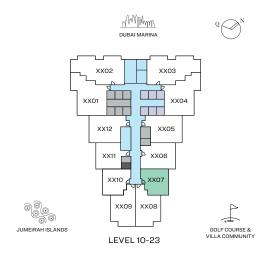
Jumeirah Islands 2110, 2210, 2310

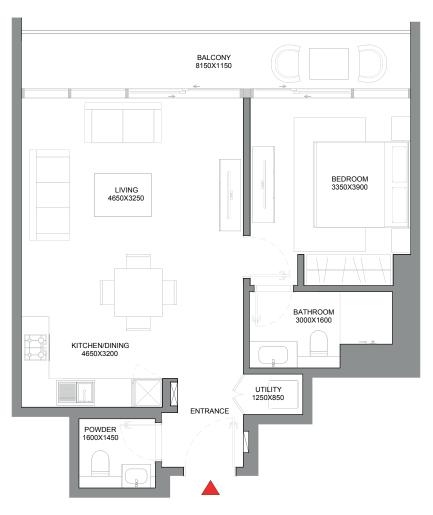


## 1 BEDROOM APARTMENT TYPE B (with powder room + balcony) VARIANT 1

TOTAL SALEABLE AREA SUITE = 658.64 SQ.FT. BALCONY = 112.48 SQ.FT. TOTAL = 771.12 SQ.FT.

UNIT





List of unit numbers with this unit plan:

#### VIEWS

Park, Golf Course, Low Rise Villa Community, Amenities 1007, 1107, 1207, 1307, 1407, 1507, 1607, 1707, 1807, 1907, 2007

Park, Golf Course, Low Rise Villa Community 2107, 2207, 2307

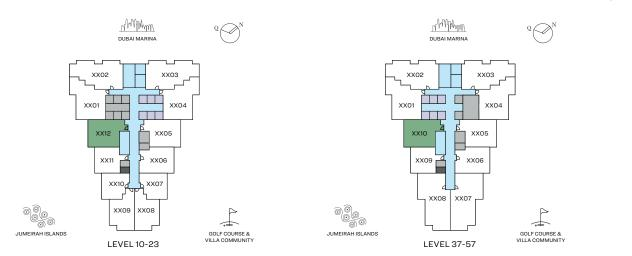


## 1.5 BEDROOM APARTMENT TYPE C (with study/store room + balcony)

TOTAL SALEABLE AREA

SUITE = 896.53 SQ.FT. BALCONY = 139.72 SQ.FT. TOTAL = 1,036.25 SQ.FT.

UNIT





List of unit numbers with this unit plan:

### VIEWS

#### JLT Skyline, Jumeirah Islands, Amenities 1012, 1112, 1212, 1312, 1412, 1512, 1612, 1712, 1812, 1912, 2012

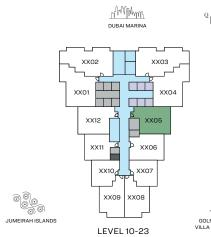
#### JLT Skyline, Jumeirah Islands

2112, 2212, 2312, 3710, 3810, 3910, 4010, 4110, 4210, 4310, 4410, 4510, 5310, 5410, 5510, 5610, 5710, 5610, 5710, 5610, 5710, 5610, 5710, 5610, 5710, 5610, 5710, 5610, 5710, 5610, 5710, 5610, 5710, 5610, 5710, 5610, 5710, 5610, 5710, 5610, 5710, 5610, 5710, 5610, 5710, 5610, 5710, 5610, 5710, 5610, 5710, 5610, 5710, 5610, 5710, 5610, 5710, 5610, 5710, 5610, 5710, 5610, 5710, 5610, 5710, 5610, 5710, 5610, 5710, 5610, 5710, 5610, 5710, 5610, 5710, 5610, 5710, 5610, 5710, 5610, 5710, 5610, 5710, 5610, 5710, 5610, 5710, 5610, 5710, 5610, 5710, 5610, 5710, 5610, 5710, 5610, 5710, 5610, 5710, 5610, 5710, 5610, 5710, 5610, 5710, 5610, 5710, 5610, 5710, 5610, 5710, 5610, 5710, 5610, 5710, 5610, 5710, 5610, 5710, 5610, 5710, 5610, 5710, 5610, 5710, 5610, 5710, 5610, 5710, 5610, 5710, 5610, 5710, 5610, 5710, 5610, 5710, 5610, 5710, 5610, 5610, 5710, 5610, 5610, 5610, 5710, 5610, 5610, 5610, 5610, 5610, 5610, 5610, 5610, 5610, 5610, 5610, 5610, 5610, 5610, 5610, 5610, 5610, 5610, 5610, 5610, 5610, 5610, 5610, 5610, 5610, 5610, 5610, 5610, 5610, 5610, 5610, 5610, 5610, 5610, 5610, 5610, 5610, 5610, 5610, 5610, 5610, 5610, 5610, 5610, 5610, 5610, 5610, 5610, 5610, 5610, 5610, 5610, 5610, 5610, 5610, 5610, 5610, 5610, 5610, 5610, 5610, 5610, 5610, 5610, 5610, 5610, 5610, 5610, 5610, 5610, 5610, 5610, 5610, 5610, 5610, 5610, 5610, 5610, 5610, 5610, 5610, 5610, 5610, 5610, 5610, 5600, 5600, 5600, 5600, 5600, 5600, 5600, 5600, 5600, 5600, 5600, 5600, 5600, 5600, 5600, 5600, 5600, 5600, 5600, 5600, 5600, 5600, 5600, 5600, 5600, 5600, 5600, 5600, 5600, 5600, 5600, 5600, 5600, 5600, 5600, 5600, 5600, 5600, 5600, 5600, 5600, 5600, 5600, 5600, 5600, 5600, 5600, 5600, 5600, 5600, 5600, 5600, 5600, 5600, 5600, 5600, 5600, 5600, 5600, 5600, 5600, 5600, 5600, 5600, 5600, 5600, 5600, 5600, 5600, 5600, 5600, 5600, 5600, 5600, 5600, 5600, 5600, 5600, 5600, 5600, 5600, 5600, 5600, 5600, 5600, 5600, 5600, 5600, 5600, 5600, 5600, 5600, 5600, 5600, 5600, 5600, 5600, 5600, 56000, 5600, 5600, 5600, 5600, 5600, 5600, 5600, 5600, 5600, 5600, 560

### 1.5 BEDROOM APARTMENT TYPE C (with study/store room + balcony) VARIANT 1

TOTAL SALEABLE AREA SUITE = 896.74 SQ.FT. BALCONY = 140.04 SQ.FT. TOTAL = 1,036.78 SQ.FT.

UNIT



GOLF COURSE & VILLA COMMUNITY



List of unit numbers with this unit plan:

### VIEWS

JLT Skyline, Park, Golf Course, Low Rise Villa Community, Amenities 1005, 1105, 1205, 1305, 1405, 1505, 1605, 1705, 1805, 1905, 2005

JLT Skyline, Park, Golf Course, Low Rise Villa Community 2105, 2205, 2305

N Q

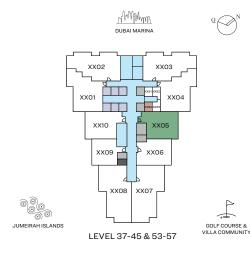
# 1.5 BEDROOM APARTMENT + EXTERNAL STORE

P +

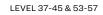
### TYPE C (with study/store room + balcony) VARIANT 1

TOTAL SALEABLE AREA SUITE = 896.74 SQ.FT. BALCONY = 140.04 SQ.FT. TOTAL UNIT AREA= 1,036.78 SQ.FT. EXTERNAL STORE = 108.07 SQ.FT. TOTAL = 1,144.85 SQ.FT.

UNIT



EXTERNAL STORE XXS4 2500X3400



BALCONY 8150X1450 BEDROOM LIVING 150X4350 BATHROOM 3000X1600 KITCHEN/ DINING 4150X3400 STUDY/STORE 2750X2750 UTILITY 900X1250 BATHROOM 1600X2600 ENTRANCE

List of unit numbers with this unit plan:

#### VIEWS

JLT Skyline, Park, Golf Course, Low Rise Villa Community 3705, 3805, 3905, 4005, 4105, 4205, 4305, 4405, 4505, 5305, 5405, 5505, 5605, 5705

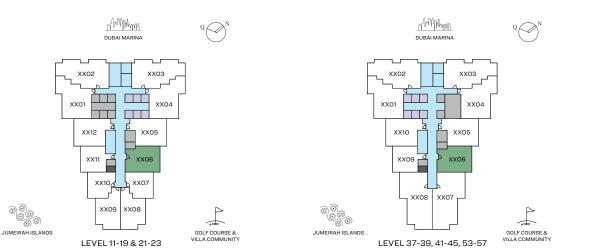


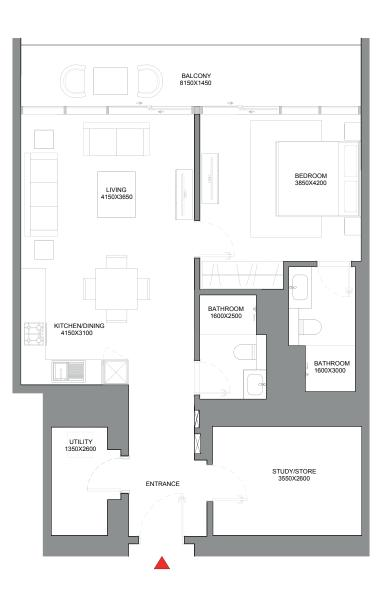
## 1.5 BEDROOM APARTMENT TYPE D (with study/store room + balcony)

TOTAL SALEABLE AREA

SUITE = 917.62 SQ.FT. BALCONY = 142.19 SQ.FT. TOTAL = 1,059.81 SQ.FT.

UNIT





List of unit numbers with this unit plan:

### VIEWS

JLT Skyline, Park, Golf Course, Low Rise Villa Community, Amenities 1106, 1206, 1306, 1406, 1506, 1606, 1706, 1806, 1906

JLT Skyline, Park, Golf Course, Low Rise Villa Community 2106, 2206, 2306, 3706, 3806, 3906, 4106, 4206, 4306, 4406, 4506, 5306, 5406, 5506, 5606, 5706





